

Market Movement from 31st May 2021 to 05th Jun 2021

- NY future showed some consolidation this week. Adverse weather in US major cotton growing area, good export sales and weaker dollar supported NY cotton futures. July contract was the most gainer with 368 points, December contract gained 256 points during the week. Which leaves July December carry to just only 8 points.
- U.S. Export Sales were decent. Sales were 1,88,000 bales net while shipment was 3,80,000. Cumulative Sales now stands at 16.53 million bales out of that 13.24 million bales shipped.
- Indian cotton rate crossed 50,000 Rs per candy level. CCI was able to sales huge quantity and continued hike in their base price supported by mills panic buying.
- Mills are getting good export orders so ignoring domestic market slowdown they are buying to build good inventory.
- Indian basis is now positive so basis players offloading their stock regularly.
- Due to Indian offer are not competitive so Indian cotton export now at halt but old orders are shipped regularly.
- Main arrivals are now in Gujarat and Maharashtra only. First time farmers get 7,500 Rs. per quintal rate for Kapas, thanks to high cotton and cotton seed rate. Cotton seed rate also crossed 4,000 Rs per quintal.
- After many years Shankar-6 price crossed 50,000 marks.
- Indian rupee remains between 72.61 to 73.08.
- IMD has official declare south west monsoon has arrived at Kerala on 3 June. Pre monsoon rain has covered almost all cotton growing area so sowing activity starts in all cotton growing states.
- Next week monsoon will advance towards western states.



GUJCOT TRADE ASSOCIATION WEEKLY REPORT 05-Jun-2021

Global

US Weekly Export Sales

- Net UPLAND sales of 1,80,800 RB for 2020-2021 were up 6 percent from the previous week and 82 percent from the prior 4-week average. Increases were primarily for Pakistan (74,900 RB), China (43,200 RB, including 3,200 RB switched from Vietnam and decreases of 23,100 RB), Vietnam (22,900 RB, including 3,900 RB switched from China, 200 RB switched from Thailand, 100 RB switched from Japan, and decreases of 16,200 RB), Nicaragua (8,800 RB, switched from Vietnam), and Turkey (8,000 RB).
- For 2021-2022, net UPLAND sales of 98,800 RB were primarily for South Korea (36,100 RB), Pakistan (24,200 RB), Turkey (13,600 RB), Vietnam (10,300 RB), and Colombia (4,800 RB).
- UPLAND Exports of 3,66,500 RB were up 13 percent from the previous week and 5 percent from the prior 4-week average. Exports were primarily to China (96,400 RB), Vietnam (96,100 DD) To be (22,500 DD) Deliver (22,400 DD)

US Export Sales	27-May-2021		
Marketing Year 2020-21			
Upland Gross Sales	2,20,500		
Cancellation	39,800		
Net Upland Sales	1,80,700		
PIMA Gross Sales	7,400		
Cancellation	100		
Net PIMA Sales	7,300		
Total Gross Sales	2,27,900		
Total Cancellation	39,900		
Total Net Sales	1,88,000		
Shipm	ents		
UPLAND	3,66,500		
PIMA	13,600		
Total Shipment	3,80,100		
Marketing Ye	ar 2021-22		
Net Upland Sales	98,800		
Net PIMA Sales	0		
Total Net Sales	98,800		

RB), Turkey (33,500 RB), Pakistan (33,400 RB), and Mexico (15,300 RB).

- Net sales of PIMA totaling 7,300 RB were down 42 percent from the previous week and 18 percent from the prior 4-week average. Increases were primarily for Peru (3,200 RB), India (2,700 RB), China (600 RB), Bangladesh (500 RB), and Pakistan (200 RB).
- PIMA Exports of 13,600 RB were down 22 percent from the previous week and 21 percent from the prior 4-week average. The destinations were primarily to India (8,900 RB), Vietnam (2,600 RB), Austria (600 RB), Egypt (400 RB), and Italy (300 RB).



WEEKLY REPORT 05-Jun-2021

Gujarat Spot Rate Weekly Changes						
Variety	Staple Length			05-06-2021	Change	Change (in Per.)
		Mic.	29-05-2021		w/w	w/w
Shankar 6	29 mm	3.8	48,500	50,000	1,500	3.00%
V-797 13 % Trash		32,550	33,500	950	2.84%	
MCX Spot Rate		23,020	23,770	750	3.16%	
USD-INR Exchar	ige		72.44	72.99	0.55	0.75%

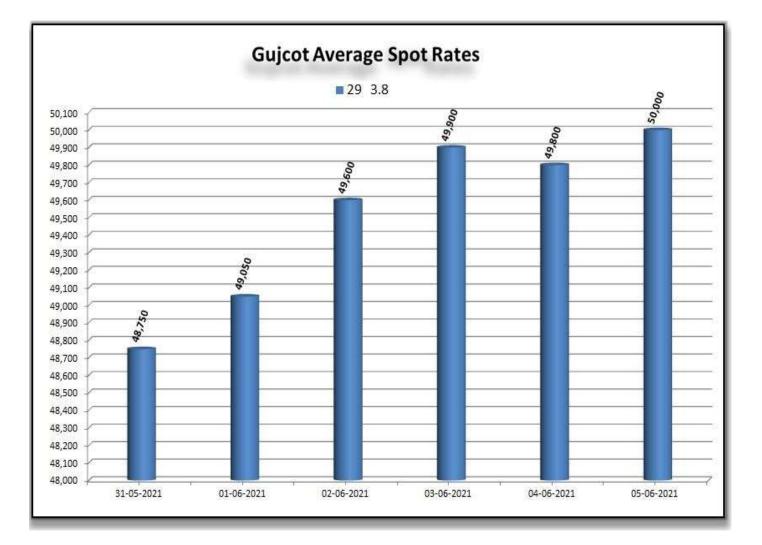
	Average Rate of Last week						
		Mic.	Price Range				
Variety	Staple Length		Low	High	Average Of 6 Days		
Shankar 6	29	3.8	48,750	50,000	49,517		
Shankar 6	28.5	3.7	No Quote	No Quote	No Quote		
Shankar 6	28	3.6	No Quote	No Quote	No Quote		
Shankar 6	27	3.2	No Quote	No Quote	No Quote		
Shankar 6	26	3.0	No Quote	No Quote	No Quote		
V-797	V-797 13% Trash			33,500	33,150		
M	MCX Spot Rate			23,830	23,645		
USD Exchange Rate			72.61	73.08	72.91		

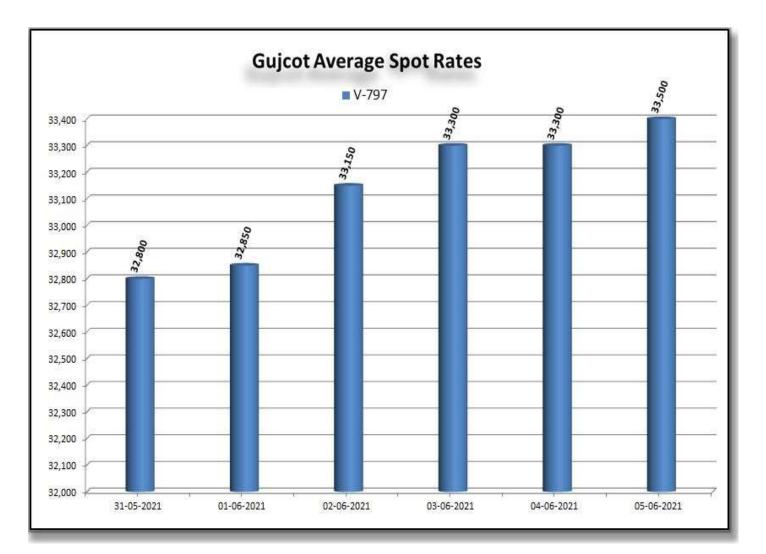
Rate of Last Week						
Date	29 3.8	V-797	MCX Spot Rate	USD-INR Exchange		
31-05-2021	48,750	32,800	23,350	72.61		
01-06-2021	49,050	32,850	23,500	72.89		
02-06-2021	49,600	33,150	23,650	73.08		
03-06-2021	49,900	33,300	23,830	72.90		
04-06-2021	49,800	33,300	23,770	72.99		
05-06-2021	50,000	33,500	23,770	72.99		



WEEKLY REPORT

05-Jun-2021



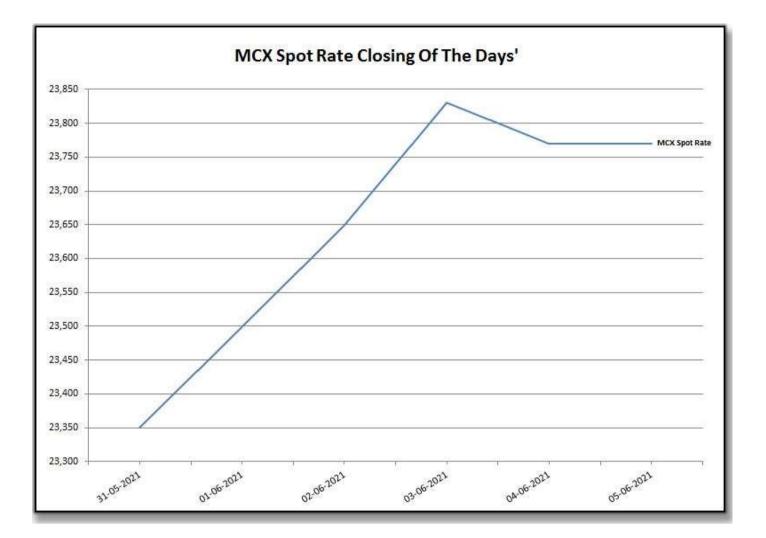


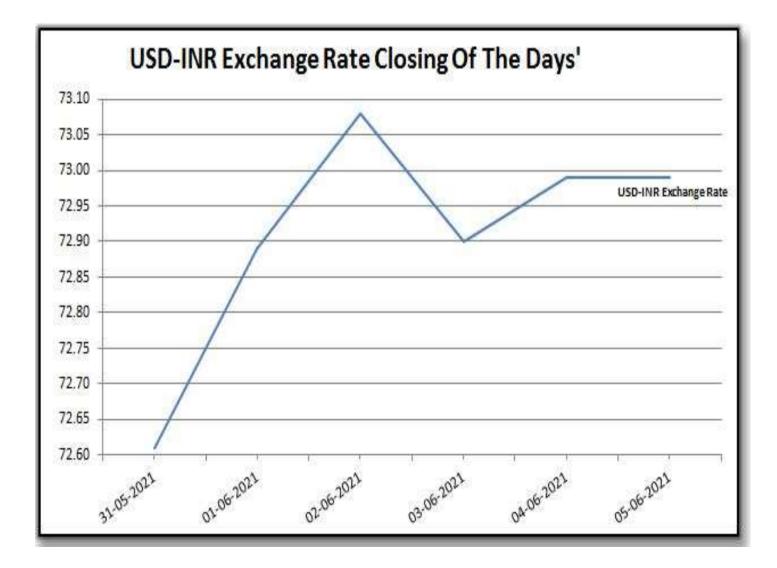


GUJCOT TRADE ASSOCIATION

WEEKLY REPORT

05-Jun-2021



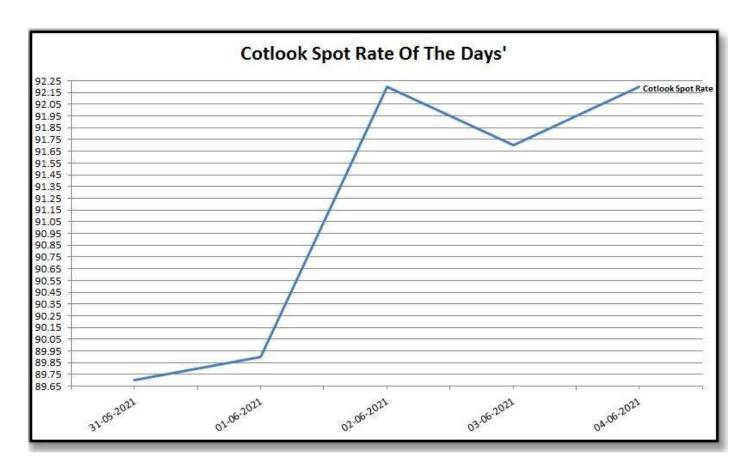


Gujaral

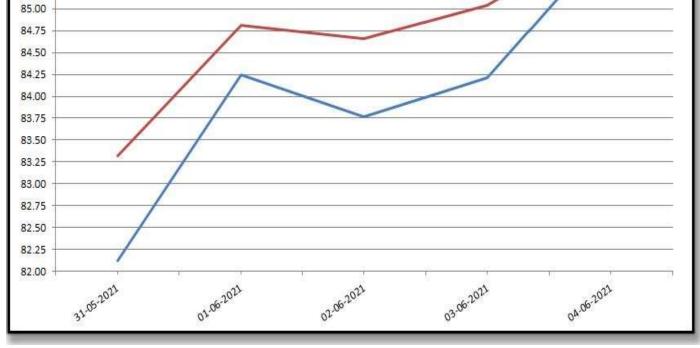
WEEKLY REPORT

05-Jun-2021

Foreign Indices					
5.	Cotlook	ICI	E		
Date	Spot Rate	Jul-21	Dec-21		
31-05-2021	89.70	82.12	83.32		
01-06-2021	89.90	84.25	84.81		
02-06-2021	92.20	83.77	84.66		
03-06-2021	91.70	84.21	85.04		
04-06-2021	92.20	85.80	85.88		



	ICE Closing Of The Days'
86.00	ICE Dec-21 ICE Jul-21
85.50	
85.25	



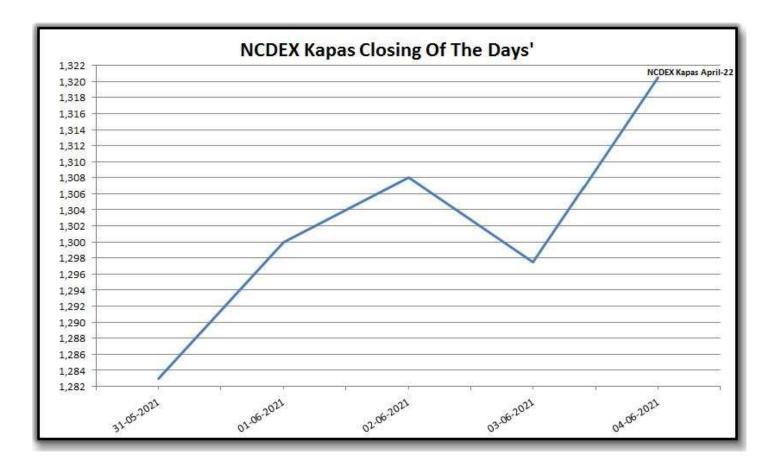
www.gujcot.com

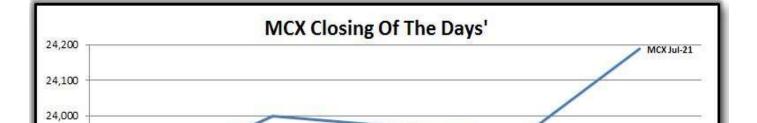
Sujaral

23,900

WEEKLY REPORT 05-Jun-2021

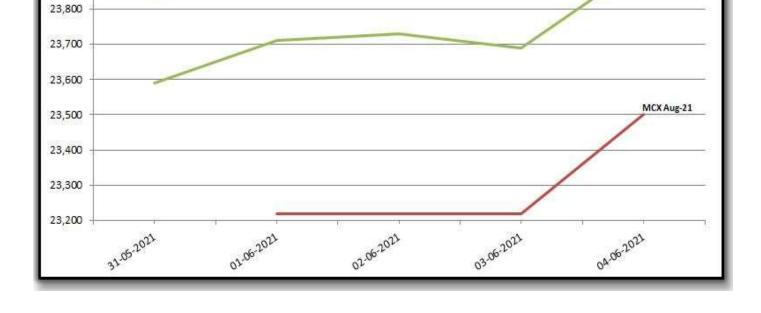
Indian Indices					
	NCDEX Kapas MCX				
Date	April	Jun-21	Jul-21	Aug-21	
31-05-2021	1283.00	23,590	23,840		
01-06-2021	1300.00	23,710	24,000	23,220	
02-06-2021	1308.00	23,730	23,970	23,220	
03-06-2021	1297.50	23,690	23,930	23,220	
04-06-2021	1320.50	23,930	24,190	23,500	





MCX Jun-21

www.gujcot.com

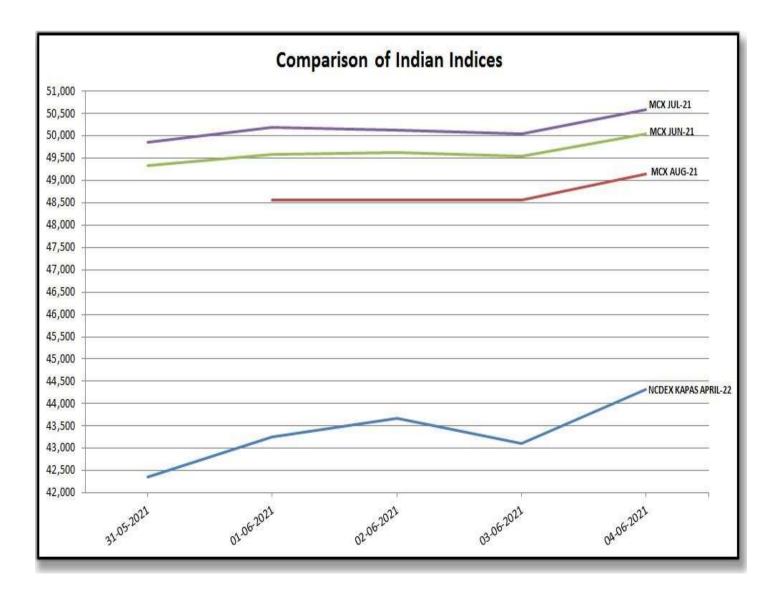


Cujarat

WEEKLY REPORT 05-Jun-2021

Indian Indices in Candy Rate MCX **NCDEX Kapas** Date April Jun-21 Jul-21 Aug-21 31-05-2021 49,343 49,866 42,358 01-06-2021 43,247 49,594 50,201 48,569 02-06-2021 43,666 49,636 50,138 48,569 03-06-2021 43,117 49,552 50,054 48,569 04-06-2021 44,319 50,054 50,598 49,155

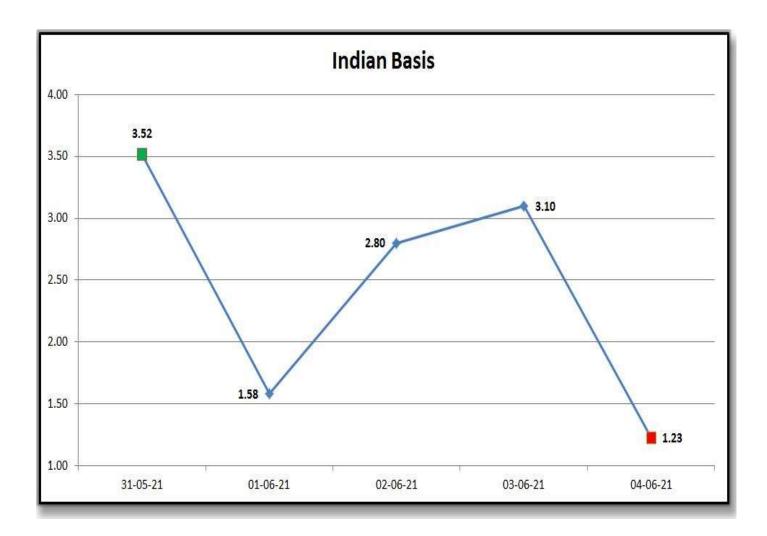
Remark :- For NCDEX Kapas we have taken seed rate 800/20 Kg to convert in Candy.





WEEKLY REPORT 05-Jun-2021

Indian Basis					
DATE	29 MM	USD-INR	CENTS/LB	ICE JUL	BASIS
31-05-2021	48,750	72.61	85.64	82.12	3.52
01-06-2021	49,050	72.89	85.83	84.25	1.58
02-06-2021	49,600	73.08	86.57	83.77	2.80
03-06-2021	49,900	72.90	87.31	84.21	3.10
04-06-2021	49,800	72.99	87.03	85.80	1.23





WEEKLY REPORT 05-Jun-2021

IN THE WEEK AHEAD

- Friday at 2:30 p.m. Central Commitments of Traders
- Monday at 3:00 p.m. Central Crop Progress and Condition
- Thursday at 7:30 a.m. Central Export Sales Report
- Thursday at 2:30 p.m. Central Cotton-On-Call

One stop solution for all cotton related reports and information.

Visit <u>https://www.gujcot.com</u>. It's updated every day in real time.

You can view

- Gujarat Daily Spot Rate at 5:30 pm and Historical Data
- Gujarat Latest Pressing Report and Historical Data
- Daily Weather Report
- Cotton Advisory Board Balance sheet and Area, Production, Yield reports from cotton season 1991-1992 to 2017-2018 estimate available from Menu->Reports
- All Historical Gujcot Weekly Reports Menu->Reports
- All India Cotton Sowing data
- Gujarat Cotton Sowing District wise Report
- US Export Sales Report
- US Crop Progress Report
- China Cotton Auction Update
- International Cotton Indices and Spot Rates.
- USDA WASDE Report
- ICE Cotton On Call Report
- And All other National & International reports and upcoming events

Report Sponsors:

Click on Sponsor's Logo to visit Sponsor's Website

LDC. Louis Dreyfus Company India Pvt. Ltd.



glożź

Axita Cotton Limited

Report prepared by

Kalpesh Patel

Manager

Gujcot Trade Association